Dflow Applicator



For balers, forage wagons and harvesters

Control box with digital display

Easy set-up function

Digital flow sensor

125, 175 or 250 litres translucent tank

Pump chamber cover

3 way valve with drain tube

Tilting rigid steel bracket

Thru beam crop detection option

Flow rate options

Dflow UV 0.10 to 1.0 itres per minute Dflow LV 0.50 to 5.0 litres per minute Dflow HV 1.00 to 9.0 liires per minute



Digital Control

The control box automatically monitors and adjusts the pump to keep it's output constant, this enables the pump to deliver additive precisely.

Simple operation

Settings for baler

Set you bale weight in Kg per Bale

Enter the application rate of your additive in litres per tonne.



Set how many bales made in an hour



The total litres dispensed are stored in memory and can be zeroed.

Settings for harvester or wagon

Enter the application rate of your additive in litres per tonne.



Set how many tonnes an hour are picked up





A thru-beam crop

sensor can be used with the Selmech

control box to

automatically turn

the pump on and off.

Selmech Supplies Ltd

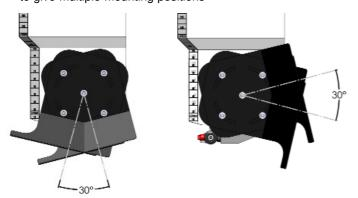


Tilting bracket

Mounting holes

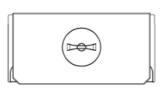
-1601-

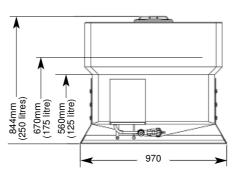
The mounting bracket tilts and can be switched to give multiple mounting positions

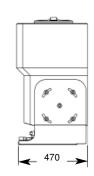


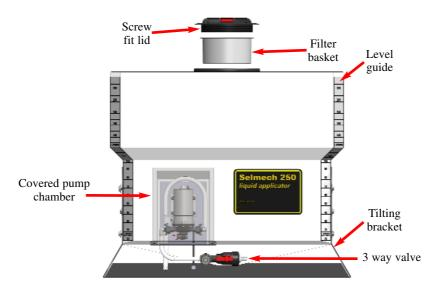
Ø12

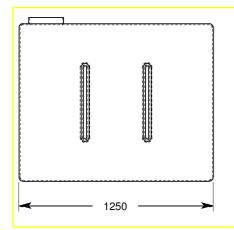
Tank Dimensions

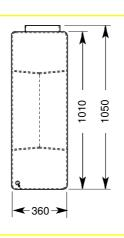












Selmech can also supply a 400 litre tank to be used in conjunction with a Dflow pump module.

Please note the tank does not come with any mounting brackets.

